June 2007



RHRA1560CC **Hyperfast Rectifier**

Features

- High Speed Switching (t_{rr} < 35ns)
- · High Reverse Voltage and High Reliability
- · Avalanche Energy Rated
- · High Operating Temperature

Applications


- General Purpose
- Switching Mode Power Supply
- Free-wheeling diode for motor application
- · Power switching circuits

15A, 600V Hyperfast Rectifier

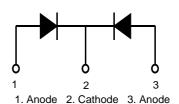
The RHRA1560CC is a hyperfast rectifier (t_{rr}<35ns) with soft recovery characteristics. It has half the recovery time of ultrafast diodes and is silicon nitride passivated ion-implanted epitaxial planar construction.

This device is intended for use as freewheeling/clamping diodes and rectifier in a variety of switching power supplies and other power swithching applications. Its low stored charge and hyperfast soft recovery minimize ringing and electrical noise in many power switching circuits reducing power loss in the switching transistors.

Pin Assignments



1. Anode 2. Cathode 3. Anode



Absolute Maximum Ratings T_C = 25°C unless otherwise noted

Symbol	Parameter	Value	Units	
V _{RRM}	Peak Repetitive Reverse Voltage	600	V	
V _{RWM}	Working Peak Reverse Voltage	600	V	
V_R	DC Blocking Voltage	600	V	
I _{F(AV)}	Average Rectified Forward Current @ T _C = 140 °C	15	А	
I _{FSM}	Non-repetitive Peak Surge Current 60Hz Single Half-Sine Wave	200	А	
$T_{J,}T_{STG}$	Operating Junction and Storage Temperature	- 65 to +175	°C	

Thermal Characteristics $T_C = 25$ °C unless otherwise noted

Symbol	Parameter	Max	Units
$R_{\theta JC}$	Maximum Thermal Resistance, Junction to Case	1.5	°C/W

Package Marking and Ordering Information

Device Marking Device		Package	Reel Size	Tape Width	Quantity	
Ī	RHRA1560CC	RHRA1560CCTU	TO-3PN	=	-	30

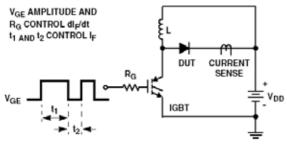
Electrical Characteristics $T_C = 25^{\circ}C$ unless otherwise noted

Parameter	Conditions	Min.	Тур.	Max	Units	
V _{FM} ¹	I _F = 15A I _F = 15A	T _C = 25 °C T _C = 150 °C	-	- -	2.1 1.7	V V
I _{RM} ¹	V _R = 600V V _R = 600V	$T_C = 25$ °C $T_C = 150$ °C	-	- -	100 500	μA μA
t _{rr}	I_F =1A, di/dt = 100A/ μ s, V_{CC} = 30V I_F =15A, di/dt = 100A/ μ s, V_{CC} = 390V	$T_C = 25 ^{\circ}C$ $T_C = 25 ^{\circ}C$	-	-	35 40	ns ns
t _a t _b Q _{rr}	$I_F = 15A$, di/dt = 100A/ μ s, $V_{CC} = 390V$	$T_{C} = 25 ^{\circ}\text{C}$ $T_{C} = 25 ^{\circ}\text{C}$ $T_{C} = 25 ^{\circ}\text{C}$	- - -	20 15 40	- - -	ns ns nC
CJ	$V_{R} = 10V, I_{F} = 0A$		-	60	-	pF
W _{AVL}	Avalanche Energy (L = 40mH)		20	-	-	mJ

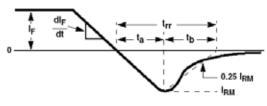
Notes:

1. Pulse : Test Pulse width = $300\mu s$, Duty Cycle = 2%

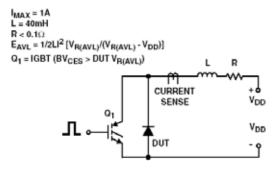
Test Circuit and Waveforms



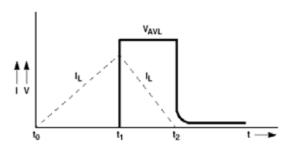
t_{rr} TEST CIRCUIT



t_{rr} WAVEFORMS AND DEFINITIONS



AVALANCHE ENERGY TEST CIRCUIT



AVALANCHE CURRENT AND VOLTAGE WAVEFORMS

Typical Performance Characteristics T_C = 25°C unless otherwise noted

Figure 1. Typical Forward Voltage Drop

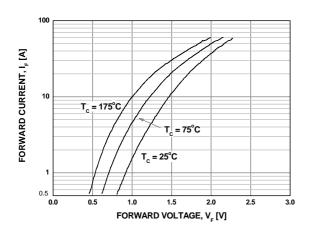


Figure 2. Typical Reverse Current

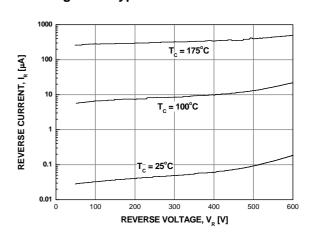


Figure 3. Typical Junction Capacitance

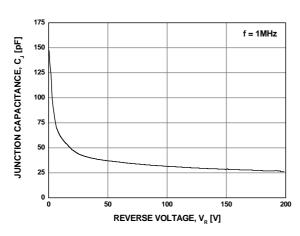


Figure 4. Recovery Time vs. Forward Current

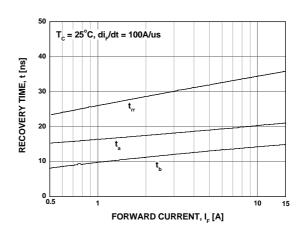


Figure 5. Recovery Time vs. Forward Current

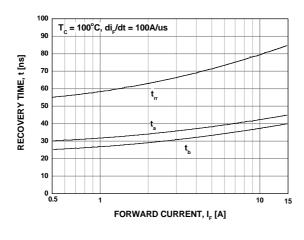
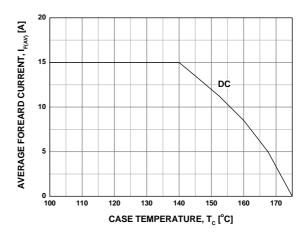
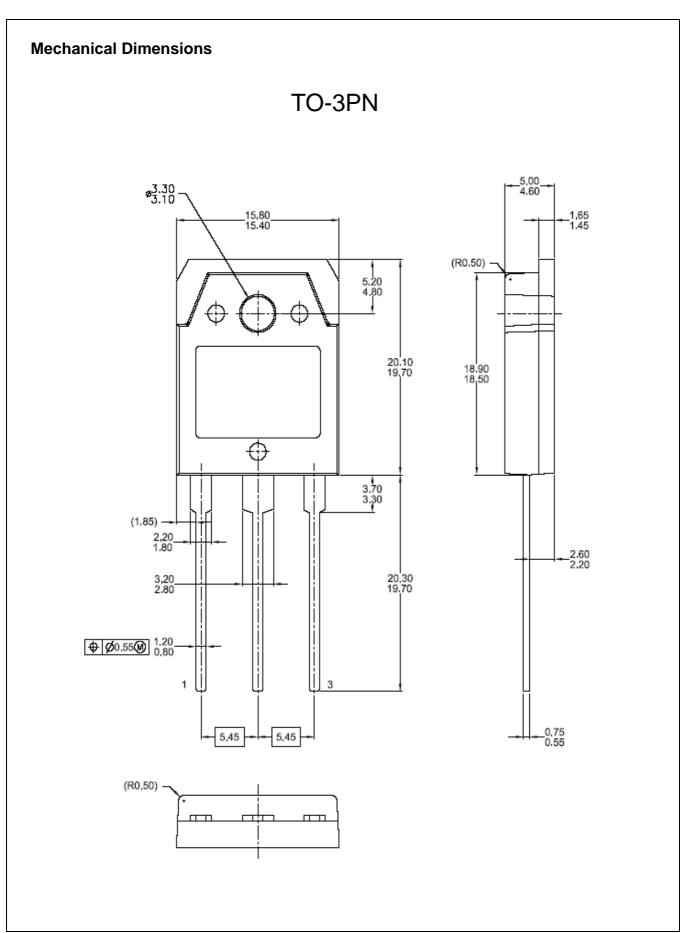


Figure 6. Forward Current Deration Curve









TRADEMARKS

The following are registered and unregistered trademarks Fairchild Semiconductor owns or is authorized to use and is not intended to be an exhaustive list of all such trademarks.

ACEx [®]	GlobalOptoisolator™	Power247 [®]	SyncFET™
Across the board. Around the world.™	GTO™	PowerEdge™	TCM™
ActiveArray™	HiSeC™	PowerSaver™	The Power Franchise®
Bottomless™	i-Lo™	PowerTrench [®]	(I) TM
Build it Now™	ImpliedDisconnect™	Programmable Active Droop™	U ₂
CoolFET™	IntelliMAX™	QFET®	TinyBoost™
$CROSSVOLT^{TM}$	ISOPLANAR™	QS™	TinyBuck™
CTL™	MICROCOUPLER™	QT Optoelectronics™	TinyLogic [®]
Current Transfer Logic™	MicroPak™	Quiet Series™	TINYOPTO™
DOME™	MICROWIRE™	RapidConfigure™	TinyPower™
E ² CMOS TM	MSX™	RapidConnect™	TinyWire™
EcoSPARK [®]	MSXPro™	ScalarPump™	TruTranslation™
EnSigna™	OCXTM	SMART START™	µSerDes™
FACT Quiet Series™	OCXPro™	SPM [®]	UHC®
FACT [®]	OPTOLOGIC [®]	STEALTH™	UniFET™
FAST [®]	OPTOPLANAR [®]	SuperFET™	VCX™
FASTr™	PACMAN™	SuperSOT™-3	Wire™
FPS™	POP™	SuperSOT™-6	
FRFET®	Power220 [®]	SuperSOT™-8	

DISCLAIMER

FAIRCHILD SEMICONDUCTOR RESERVES THE RIGHT TO MAKE CHANGES WITHOUT FURTHER NOTICE TO ANY PRODUCTS HEREIN TO IMPROVE RELIABILITY, FUNCTION, OR DESIGN. FAIRCHILD DOES NOT ASSUME ANY LIABILITY ARISING OUT OF THE APPLICATION OR USE OF ANY PRODUCT OR CIRCUIT DESCRIBED HEREIN; NEITHER DOES IT CONVEY ANY LICENSE UNDER ITS PATENT RIGHTS, NOR THE RIGHTS OF OTHERS. THESE SPECIFICATIONS DO NOT EXPAND THE TERMS OF FAIRCHILD'S WORLDWIDE TERMS AND CONDITIONS, SPECIFICALLY THE WARRANTY THEREIN, WHICH COVERS THESE PRODUCTS.

LIFE SUPPORT POLICY

FAIRCHILD'S PRODUCTS ARE NOT AUTHORIZED FOR USE AS CRITICAL COMPONENTS IN LIFE SUPPORT DEVICES OR SYSTEMS WITHOUT THE EXPRESS WRITTEN APPROVAL OF FAIRCHILD SEMICONDUCTOR CORPORATION.

As used herein:

- Life support devices or systems are devices or systems which, (a) are intended for surgical implant into the body, or (b) support or sustain life, and (c) whose failure to perform when properly used in accordance with instructions for use provided in the labeling, can be reasonably expected to result in significant injury to the user.
- A critical component is any component of a life support device or system whose failure to perform can be reasonably expected to cause the failure of the life support device or system, or to affect its safety or effectiveness.

PRODUCT STATUS DEFINITIONS

Definition of Terms

Datasheet Identification	Product Status	Definition
Advance Information	Formative or In Design	This datasheet contains the design specifications for product development. Specifications may change in any manner without notice.
Preliminary	First Production	This datasheet contains preliminary data; supplementary data will be published at a later date. Fairchild Semiconductor reserves the right to make changes at any time without notice to improve design.
No Identification Needed	Full Production	This datasheet contains final specifications. Fairchild Semiconductor reserves the right to make changes at any time without notice to improve design.
Obsolete	Not In Production	This datasheet contains specifications on a product that has been discontinued by Fairchild semiconductor. The datasheet is printed for reference information only.

Rev. I24



This datasheet has been downloaded from:

www.EEworld.com.cn

Free Download
Daily Updated Database
100% Free Datasheet Search Site
100% Free IC Replacement Search Site
Convenient Electronic Dictionary
Fast Search System

www.EEworld.com.cn